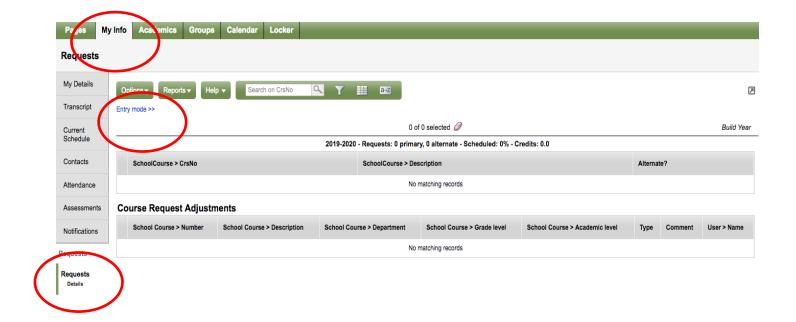
HUGH BOYD SECONDARY SCHOOL

MYEDUCATION BC ONLINE COURSE ENTRY STUDENT INSTRUCTIONS

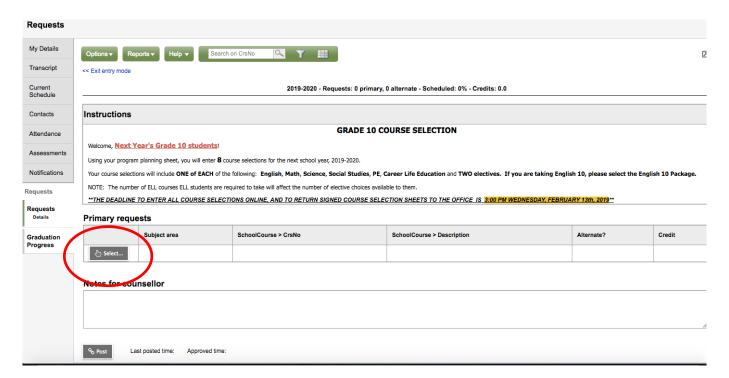
- 1. Login to your MyEducation BC student account at:
 - https://www.myeducation.gov.bc.ca/aspen/logon.do
- 2. Click on the "**My Info**" top tab
- 3. Click on the "**Requests**" side tab



4. Click on "Entry mode >>"

You will see 3 sections:

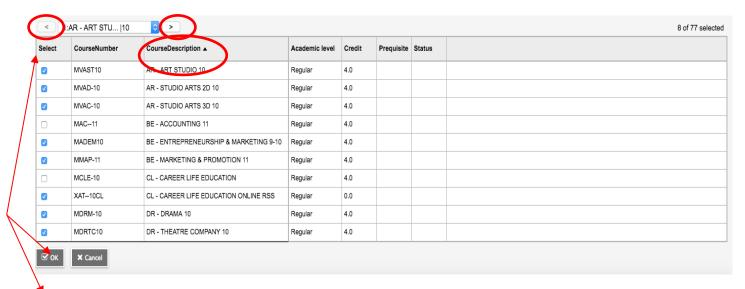
- Instructions (Read!)
- Primary Requests
- Notes for Counsellor (Do not use leave blank)

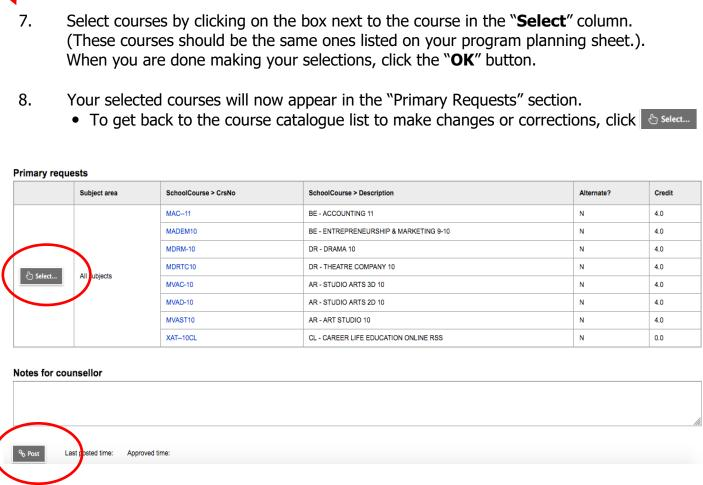


5. Click the 💍 Select... button in the "Primary Requests" section.

The course catalogue list will appear.

- 6. Click the "Course Description" column header to organize the courses alphabetically.
 - Course names are organized by department and begin with the department code.
 - Use the "<" and ">" buttons to navigate through the course catalogue pages.





9. Review your course selections to make sure they are accurate and match what is on your program planning sheet. If the course selections are correct, click the Spost button.

Your online course entry is now complete.
Thank you!